

## annual **report** 2020























































### Contents







- 2 Mission + Vision
- 3 Letter from the Executive Director
- 4 Client Demographics
- 6 Program Statistics
- 12 Board of Directors
- 14 Financials

## Mission + Vision

## From the **Executive Director**

#### Dear Friends,

Thank you for your partnership! Of the 32 years I have served as Executive Director of the Montrose Center, this vear certainly stands out as one of the most memorable. As difficult as it has been, we have persevered, and I daresay triumphed, because of your continued support. Your generosity has kept us open and thriving throughout the pandemic, and I can't thank you enough.



At the Montrose Center, we are committed to meeting our community's evolving needs, and I am proud of how we accomplished that this year. We distributed \$1.5 million in direct

financial assistance to those strugaling in the face of COVID-19. At the onset of the pandemic, we made a complete transition to teleservices in order to keep our community safe. Therapy and addiction recovery services became teletherapy, allowing us to expand our reach and serve clients throughout Texas. LGBTQ seniors were unable to gather for congregate meals, so we began making weekly food deliveries directly to their homes. The number of clients served by our domestic violence program increased by 87%, and in order to serve more homeless youth, we added a third case manager to provide rapid rehousing services. Fundraising events had to be cancelled, so we launched online campaigns, and you, our amazing supporters, exceeded our fundraising expectations every step of the way.

Through it all, we continued construction on the nation's largest, LGBTQ-affirming, affordable, senior living center. The program is a dream late Clinical Director Chris Kerr and I shared for 15 years. Because of your support, the Law Harrington Senior Living Center will open in March 2021. It is a home for 130 LGBTQ and low-income seniors.

We are proud to be one of the largest and most comprehensive LGBTQ centers in the nation. Throughout the pandemic, we continued services uninterrupted, avoided layoffs and offered raises to our dedicated staff. Thank you for being a part of this challenging, but remarkable year with us.

Sincerely,

Ann J. Robison, PhD **Executive Director** 





## Mission

The Montrose Center empowers our community-primarily lesbian, gay, bisexual, transgender, and queer (LGBTQ) individuals and their families—to live healthier, more fulfilling lives.

#### Vision

We envision a healthier society marked by permanent, positive changes in attitudes and behaviors toward the LGBTQ communities, and the ability of all LGBTQ individuals



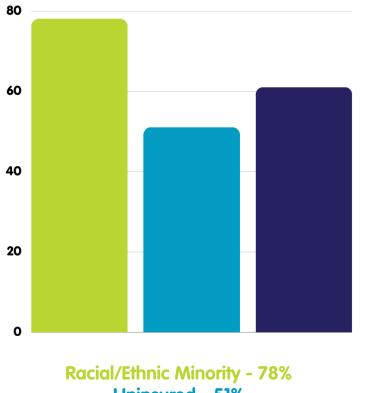


#### **Empowering LGBTQ Houston**

## Client Demographics

The Montrose Center serves over 100,000 clients every year through a variety of programs and services. Here's what our clients looked like this past year:

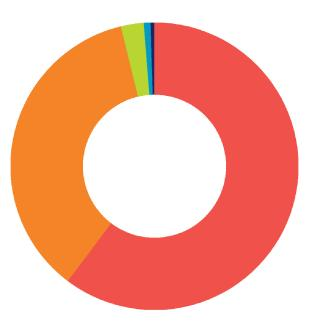
#### Key Demographics



acial/Ethnic Minority - 78% Uninsured - 51% Income < \$20,000 - 61%

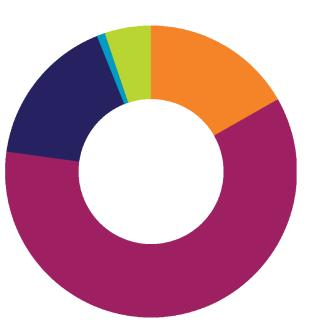
#### **Gender Identity**

Men - 60.2% Women - 36% Trans - 2.6% Gender Nonconforming - 0.8% Other - 0.4%



#### **Race/Ethnicity**

White - 16.8% Black - 60.4% Latinx - 16.7% AAPI - 0.9% Native American - 0.1% (Not visible) Mixed/Other - 5.1%



2020 ANNUAL REPORT



2020 ANNUAL REPORT

## Seniors

## Hatch Youth





seniors served through SPRY programming **1,070** wellness check-ins during the pandemic

LGBTQ seniors are more than twice as likely to live alone, and more than half of our senior participants live on less than \$1,250 a month. SPRY services ensure that LGBTQ seniors—heroes that paved the way and fought for the rights we now enjoy—stay healthy, connected, and active in their retirement.

Counseling, case management, activities, peer and grief support groups, and meals are all available at no out-of-pocket cost to participants.



Progress of the Law Harrington Senior Living Center, May 2020



youth served through Hatch Youth services





youth served through drop-in services



**365** interventions with at-risk

& homeless youth



Hatch Youth and parents at a book event with Adam Rippon

Hatch Youth started as a small meeting of LGBTQ youth in the basement of a church in 1987. Today, we serve over 600 youth each year, and services have expanded far beyond the drop-in services that have always been at the heart of Hatch.

We also provide rapid rehousing services for homeless LGBTQ+ youth. Since the program began, we have set up 72 youth in their own apartments, with staff providing guidance and support to help them enter adulthood with independence and success.

The pandemic greatly affected our youth, causing them to need four times as many check-in calls and one in four needing increased case management.



## Mental Health

## **HIV Services**





Scenes from a drive-thru distribution event for clients at the Center

Everyone deserves a safe place to explore behavioral and emotional issues, problems, and conditions without the fear of encountering prejudice, fear, ignorance, homophobia, transphobia, or heterosexism.

We focus on integrated care, offering a whole health approach to wellness and recovery and emphasizing screening and preventative care at affordable rates. In addition to traditional counseling, we are proud to offer a specialized substance use recovery program, as well as the only same-sex domestic violence shelter in Texas.



safer sex kits distributed **8,012** outreach field conversations 1,459

clients received case management

We incorporate HIV prevention education throughout all our counseling and support services, as well as host educational events and community forums addressing a wide range of HIV-related topics. In addition, outreach workers empower those engaged in high-risk behavior to make healthier decisions, and educators provide thousands with knowledge about the disease and how to reduce risk of infection.

People living with HIV work with experienced clinical and medical case managers who provide access to a variety of services, including on-site primary medical care, crisis intervention, long-term planning, housing, job assistance, and much more.

Center outreach worker distributing PPE bags in the field







Council Member David Robinson donated PPE for Center clients



## Community Center

## Women's Programming





1,124 community events and meetings held

Scenes from various Center Community Center drives and events

The pandemic shutdown our community center, which for many is their lifeline to the

Thousands of individuals find their way to our community center each month.

Leaders organize for change. Those who are struggling find solace in peer support groups. Families celebrate milestones. Community groups hold meetings,



\$21,085





340

total referrals provided to clients of Lesbian Health Initiative 6,120 self-identified women received Center services

Ě Å

155

hours spent with LGBTQ women in need by volunteer care teams

Volunteer care teams provide support to LGBTQ women living with chronic illness to help them live as independently as possible. They assist with work around the house, pet care, errands, and provide supplemental grocery assistance and transportation vouchers to help clients get to and from doctor appointments.

We work to eliminate barriers to healthcare and promote health and wellness for LGBTQ women. Our services are focused on queer, POC, and trans individuals and include political advocacy for awareness of LGBTQ health disparities.

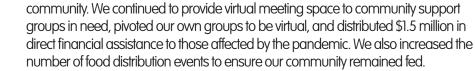
Donor couple at Decadent Desserts & Dancing, February 2020





Roxanne Collins, Honoree Tommie Ross, and Chloe C. Ross at Out for Good





fundraisers, and celebrations.



# BOARD

#### **BOARD OF DIRECTORS**

Daryl Shorter, MD, President Gretchen Myers, Vice President Tara M. Kelly, Treasurer Karen Carlson, Secretary Tina Burgos Bryan Cotton Corey Devine, JD Mark Jacobs, MBA Nancy Sims, MLA Heather Taylor Kendra Walker Gary Wood, CPC, CTS

#### MONTROSE COUNSELING CENTER PERMANENT ENDOWMENT BOARD

Dr. Ralph J. Herring, President Michael Sirimaturos, Vice President Jason Doxey, Treasurer Horacio Rodriguez, Secretary Jim Bailey Eric R. Liston

#### **HONORARY BOARD**

Marion E. Coleman Debra Danburg Sue Lovell Annise Parker

12 🐳 2020 ANNUAL REPORT







Government Contracts	\$ 4,650,570
United Way of Greater Houston	\$ 129,537
Client/Participant Fees	\$ 1,548,858
Donations	\$ 5,727,744
Special Events (Net)	\$ 324,922
Other Income (Inc. Rental)	\$ 137,143
Developer Fee Revenue	\$ 542,707
Direct Donor Benefits	\$ (32,527)
Direct Donor Benefits	\$ (32,527)

TOTAL REVENUE

\$ 15,406,876

#### Expenses (by Program)

Case Management & Outreach	\$ 3,600,310
Way Out Recovery	\$ 588,194
LIFE Program (Gen. Counseling)	\$ 1,272,250
HIV/AIDS Counseling	\$ 236,717
Anti-Violence Program	\$ 582,849
Education	\$ 153,153
SPRY (Seniors)	\$ 242,023
Hatch Youth	\$ 242,662
Women's Services	\$ 131,256
Management and General	\$ 479,029
Fundraising	\$ 470,549


TOTAL

\$ 7,998,992

#### Expenses (continued)

Personnel	\$	4,036,382
Fringe Benefits	\$	512,859
Payroll Taxes	₽ \$	314,020
1		•
Professional & Contract	\$	530,417
Direct Client Assistance	\$	1,518,621
Depreciation	\$	22,774
Supplies	\$	126,280
Telecommunication	\$	30,111
Postage	\$	4,049
Occupancy	\$	582,092
Equipment Lease	\$	13,918
Printing	\$	1,594
Local Travel	\$	47,058
Professional Development	\$	12,613
Bad Debt Expense	\$	8,407
Interest	\$	32,907
Other	\$	83,384
TOTAL EXPENSES	\$	7,998,992

2019-20 **FINANCIAL** STATEMENTS



14

2020 ANNUAL REPORT



#### www.montrosecenter.org 401 Branard St., Houston, TX 77006